# **Rainwater Harvesting with** the Li-Lo underground tank

6



 $\times$ 

1

# Li-Lo

## **Flat Rainwater Tanks**

The Li-Lo tank series for shallow excavation!



#### SUPRA internal filter

- Provides over 95% water yield
- Self cleaning filter
- Space saving filter technology inside the tank
- Can manage roof areas up to 350 sqm
- Stainless steel filter insert 0.35mm

Sizes shown are approximate sizes. Capacities listed are approximate maximum volumes. Specifications are subject to change. \* Conditions Apply.

### Garden Tank and Filter Package

- Scope of supply:
- Garden Tank, plus
- Supra Filter package (0.35 mm stainless steel mesh filter systemself cleaning)

#### Garden Package Complete

#### Scope of supply:

Picture shows an example of the garden package complete

- Garden Tank and Filter Package, plus
- Stainless steel submersible pump and automatic rainwater controller (watermark approved)

#### DALBY

MS 1116 Warrego Highway Dalby Qld 4405 P (07) 4660 6800

### **BATHURST** 1 Cardiff Place Bathurst NSW 2795 P (02) 6334 2720

MOAMA 2 Dawson Street Moama NSW 2731 P (03) 5480 0900

www.clarktanks.com.au





## How do you install a tank?

It's as easy as 1, 2, 3.



75 % less digging compared with a concrete cistern. Save more than 100 wheelbarrow loads of soil!








### Technical data

Measurements/weights	1500 l 330 Gal	3000 l 660 Gal
-	J) = = (1	000 04.
Length [l]	2100 mm (82,6")	2450 mm (49,2")
Width [w]	1250 mm (49,2")	2100 mm (82,67")
Height of tank shoulder [h]	700 mm (27,5")	735 mm (28,9")
Height of dome collar [hd]	315 mm (12,4")	315 mm (12,4")
Ø inlet [e]	650 mm (25,96")	650 mm (25,96")
Ø tank dome [d]	800 mm (31,49")	800 mm(31,49")
Weight approx.	80 kg	170 kg

Tank only packages





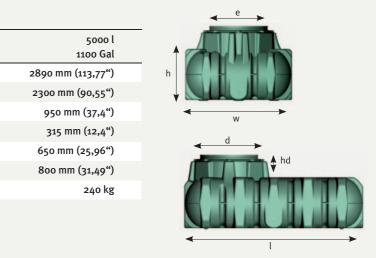
Colour: grass green

Ø 70 cm.



Accessory: The perfect tank covering The standard Li-Lo telescopic dome shaft can be telescoped and shortened in a continuously variable manner. Ø 60 cm, adjustable from 22-55 cm.





3000 l 5000 l

Accessory: Car module

Class B125/DIN EN 124 (in combination with Li-Lo telescopic dome shaft), consisting of cast cover with a Ø of 69 cm and cast frame with a  $\emptyset$  of 78 cm.

# **Rainwater Harvesting with** the Li-Lo underground tank

6



The Clean Water People

 $\times$ 

1

# Li-Lo

## **Flat Rainwater Tanks**

The Li-Lo tank series for shallow excavation!



### SUPRA internal filter

- Provides over 95% water yield
- Self cleaning filter

AYR

- Space saving filter technology inside the tank
- Can manage roof areas up to 350 sqm
- Stainless steel filter insert 0.35mm

Sizes shown are approximate sizes. Capacities listed are approximate maximum volumes. Specifications are subject to change. \* Conditions Apply.

## Garden Tank and Filter Package

- Scope of supply:
- Garden Tank, plus
- Supra Filter package (0.35 mm stainless steel mesh filter systemself cleaning)

#### Garden Package Complete

#### Scope of supply:

Picture shows an example of the garden package complete

- Garden Tank and Filter Package, plus
- Stainless steel submersible pump and automatic rainwater controller (watermark approved)

www.tanksdirect.com.au

25 Bird Street, Ayr Qld 4807

P (07) 4783 9599





## How do you install a tank?

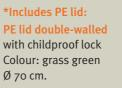
It's as easy as 1, 2, 3.



75 % less digging compared with a concrete cistern. Save more than 100 wheelbarrow loads of soil!







## Length [l] 2100 mm (82,6")

Technical data

Measurements/weights

Width [w]	1250 mm (49,2")	2100 mm (82,67")
Height of tank shoulder [h]	700 mm (27,5")	735 mm (28,9")
Height of dome collar [hd]	315 mm (12,4")	315 mm (12,4")
Ø inlet [e]	650 mm (25,96")	650 mm (25,96")
Ø tank dome [d]	800 mm (31,49")	800 mm(31,49")
Weight approx.	80 kg	170 kg


1500 l

330 Gal

3000 l

660 Gal

2450 mm (49,2")

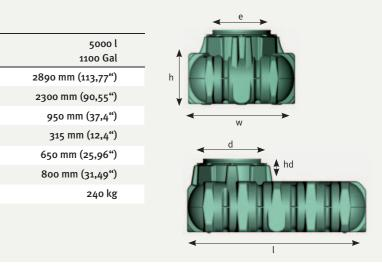




The perfect tank covering The standard Li-Lo telescopic dome shaft can be telescoped and shortened in a continuously variable manner. Ø 60 cm, adjustable from 22-55 cm.







3000 l 5000 l

Accessory: Car module

Class B125/DIN EN 124 (in combination with Li-Lo telescopic dome shaft), consisting of cast cover with a Ø of 69 cm and cast frame with a  $\emptyset$  of 78 cm.